

CME search by the STAR collaboration

Prithwish Tribedy (Brookhaven National Laboratory) Free meson seminar, TIFR, Oct 7th, 2021

Based on: https://arxiv.org/abs/2109.00131

Isobar program: long journey since early 2018

arXiv.org > nucl-ex > arXiv:2109.00131

Search... Help | Advanced :

Nuclear Experiment

[Submitted on 1 Sep 2021]

Search for the Chiral Magnetic Effect with Isobar Collisions at $\sqrt{s_{NN}}$ = 200 GeV by the STAR Collaboration at RHIC

STAR Collaboration: M. S. Abdallah, B. E. Aboona, J. Adam, L. Adamczyk, J. R. Adams, J. K. Adkins, G. Agakishiev, I. Aggarwal, M. M. Aggarwal, Z. Ahammed, I. Alekseev, D. M. Anderson, A. Aparin, E. C. Aschenauer, M. U. Ashraf, F. G. Atetalla, A. Attri, G. S. Averichev, V. Bairathi, W. Baker, J. G. Ball Cap, K. Barish, A. Behera, R. Bellwied, P. Bhagat, A. Bhasin, J. Bielcik, J. Bielcikova, I. G. Bordyuzhin, J. D. Brandenburg, A. V. Brandin, I. Bunzarov, X. Z. Cai, H. Caines, M. Calderón de la Barca Sánchez, D. Cebra, I. Chakaberia, P. Chaloupka, B. K. Chan, F–H. Chang, Z. Chang, N. Chankova–Bunzarova, A. Chatterjee, S. Chattopadhyay, D. Chen, J. Chen, J. H. Chen, X. Chen, Z. Chen, J. Cheng, M. Chevalier, S. Choudhury, W. Christie, X. Chu, H. J. Crawford, M. Csanád, M. Daugherity, T. G. Dedovich, I. M. Deppner, A. A. Derevschikov, A. Dhamija, L. Di Carlo, L. Didenko, P. Dixit, X. Dong, J. L. Drachenberg, E. Duckworth, J. C. Dunlop, N. Elsey, J. Engelage, G. Eppley, S. Esumi, O. Evdokimov, A. Ewigleben, O. Eyser, R. Fatemi, F. M. Fawzi, S. Fazio, P. Federic, J. Fedorisin, C. J. Feng, Y. Feng, P. Filip, E. Finch, Y. Fisyak, A. Francisco, C. Fu, L. Fulek, C. A. Gagliardi, T. Galatyuk, F. Geurts, N. Ghimire, A. Gibson, K. Gopal, X. Gou, D. Grosnick, A. Gupta, W. Guryn, A. I. Hamad et al. (298 additional authors not shown)

The chiral magnetic effect (CME) is predicted to occur as a consequence of a local violation of \mathcal{P} and \mathcal{CP} symmetries of the strong interaction amidst a strong electro-magnetic field generated in relativistic heavy-ion collisions. Experimental manifestation of the CME involves a separation of positively and negatively charged hadrons along the direction of the magnetic field. Previous measurements of the CME-sensitive charge-separation observables remain inconclusive because of large background contributions. In order to better control the influence of signal and backgrounds, the STAR Collaboration performed a blind analysis of a large data sample of approximately 3.8 billion isobar collisions of ${}^{96}_{44}$ Ru and ${}^{96}_{40}$ Zr + ${}^{96}_{40}$ Zr at $\sqrt{s_{NN}} = 200$ GeV. Prior to the blind analysis, the CME signatures are predefined as a significant excess of the CME-sensitive observables in Ru+Ru collisions over those in Zr+Zr collisions, owing to a larger magnetic field in the former. A precision down to 0.4% is achieved, as anticipated, in the relative magnitudes of the pertinent observables between the two isobar systems. Observed differences in the multiplicity and flow harmonics at the matching centrality indicate that the magnitude of the CME background is different between the two species. No CME signature that satisfies the predefined criteria has been observed in isobar collisions in this blind analysis.

RHIC

T

Comments: 43 pages, 27 figures

Subjects: Nuclear Experiment (nucl-ex); High Energy Physics - Experiment (hep-ex); High Energy Physics - Phenomenology (hep-ph); Nuclear Theory (nucl-th)

 $\mathcal{L}_{QCD} = \bar{\psi}_a \left(i(\gamma^\mu D_\mu)_{ab} - m\delta_{ab} \right) \psi_b - \frac{1}{4} G^c_{\mu\nu} G^{\mu\nu}_c$

Aim: produce a medium with nearly massless quarks

The versatility of RHIC and the unique capabilities of the STAR detector were crucial to the success of our program

P. Tribedy, Free meson seminar, Oct 7, 2021

STAR

A gold-gold collision @ STAR detector

Au+Au 200 GeV Event# 1007 Run# 17172038 STAR 6/20/16 16:07:55 EDT Au (100 GeV/A) Au (100 GeV/A) Central Detector (mid-rapidity) Forward rapidity **Event Plane Detector** Time Projection Chamber (Momentum, charge state, (Triggering events, plane of collisions) particle identification)

https://www.star.bnl.gov/~dmitry/edisplay/



Available online at www.sciencedirect.com



SCIENCE DIRECT.

PHYSICS LETTERS B

Physics Letters B 633 (2006) 260-264

www.elsevier.com/locate/physletb

Parity violation in hot QCD: Why it can happen, and how to look for it

Dmitri Kharzeev

Physics Department, Brookhaven National Laboratory, Upton, NY 11973-5000, USA Received 23 December 2004; received in revised form 27 October 2005; accepted 23 November 2005 Available online 7 December 2005



STA

PHYSICAL REVIEW C 70, 057901 (2004)

Parity violation in hot QCD: How to detect it

Sergei A. Voloshin Department of Physics and Astronomy, Wayne State University, Detroit, Michigan 48201, USA (Received 5 August 2004; published 11 November 2004)

	PRL 103, 251601 (2009)	Selected for a Viewpoint in <i>Physics</i> PHYSICAL REVIEW LETTERS	week ending 18 DECEMBER 2009
\$ ☆	Azimuthal Charged-Particle Correlations and Possible Local Strong Parity Violation		
		(STAR Collaboration)	

Early theory paper

Kharzeev, hep-ph/0406125 Also see : Kharzeev et al, hepph/9906401, Kharzeev et al, hepph/9804221





First method paper

Voloshin, hep-ph/0406311 Also: Finch et al Phys.Rev.C 65 (2002) 014908

First experimental paper

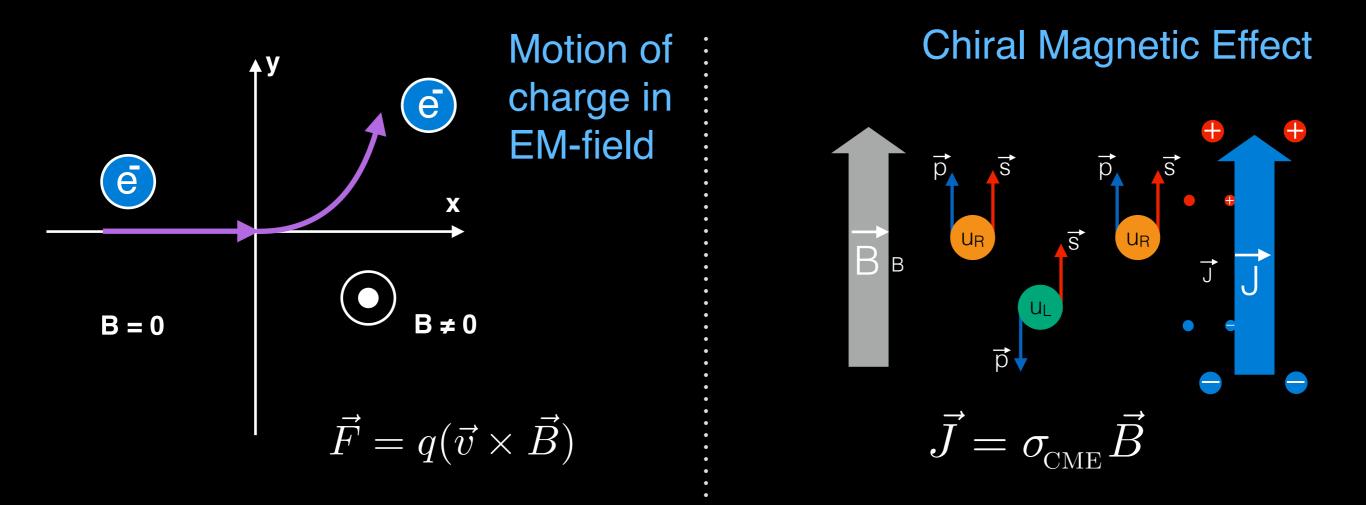
STAR collaboration, arXiv:0909.1739

The person who originates a new idea is really not in a best position to follow it up. Because the person is so scared that something will turn up which will knock the whole idea on the head — Paul A.M. Dirac



Chiral Magnetic Effect : why unique?

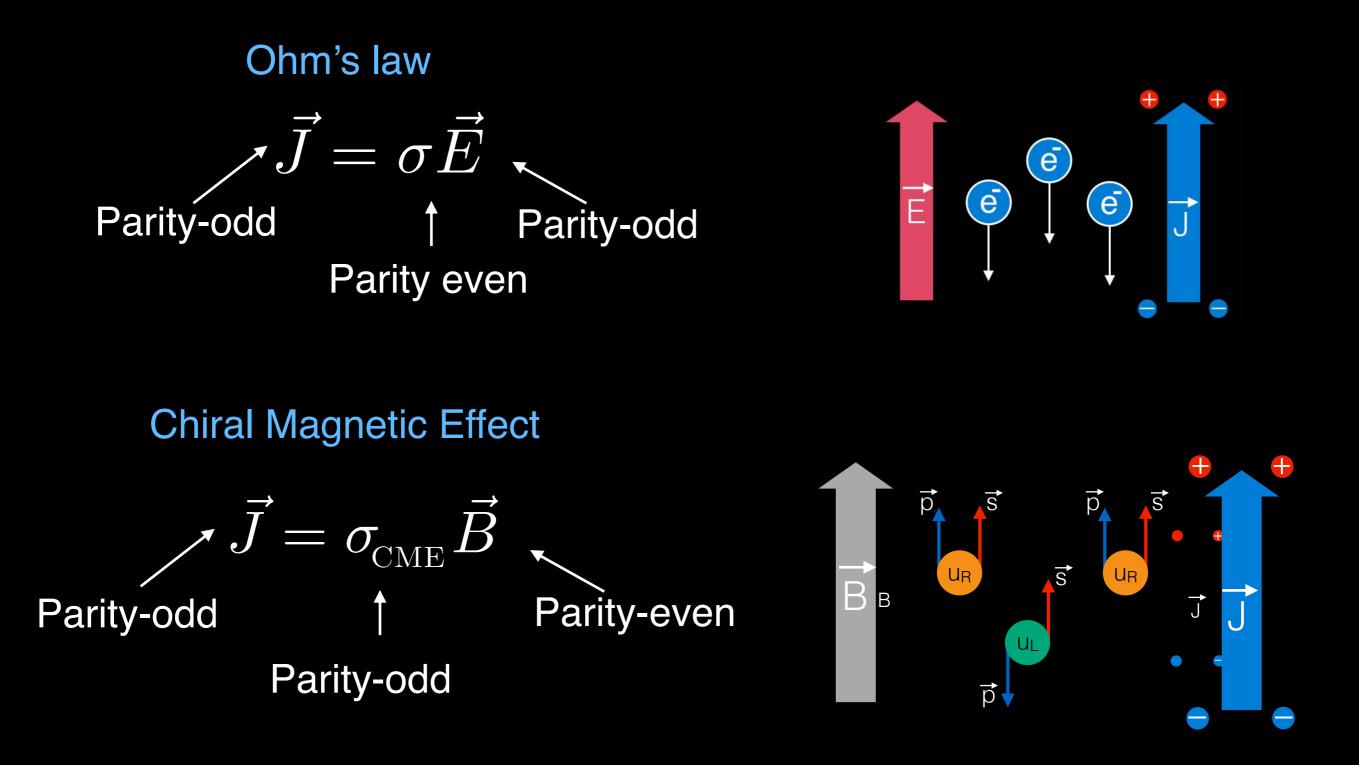
A phenomenon different from everyday motions of charge in EM-field



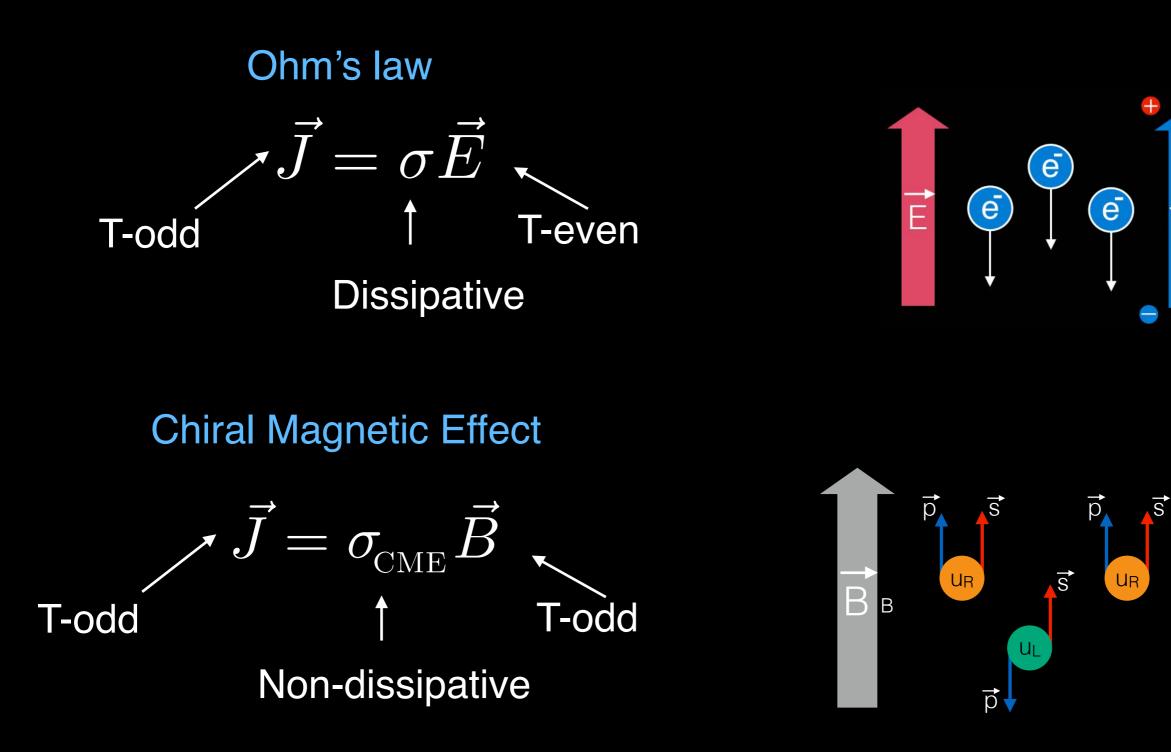
CME: Generation of current along B-field due to chirality imbalance

Earliest Reference : "Equilibrium Parity Violating Current In A Magnetic Field", A. Vilenkin, Phys.Rev.D 22 (1980) 3080-3084 P. Tribedy, Free meson seminar, Oct 7, 2021

Chiral Magnetic Effect & Parity



Chiral Magnetic Effect : why unique?

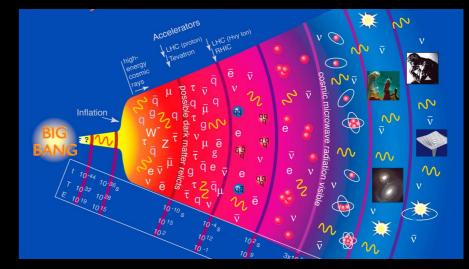


P. Tribedy, Free meson seminar, Oct 7, 2021

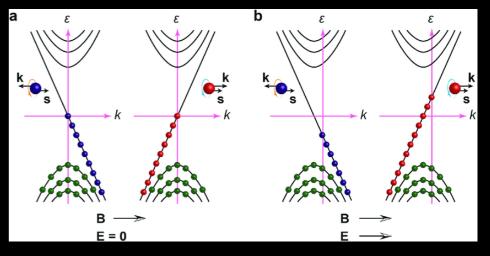
† – J

Chiral Magnetic Effect: scope & connections

Early universe (1707.03385)



Condensed matter & Semimetals (1412.6543)



Electron-Ion collider: WW TMDs (1708.08625)


Relativistic Heavy ion collisions

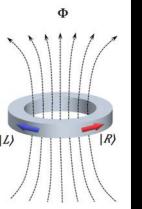
(hep-ph/0406125)

 $\langle \dot{\nu}(x)\dot{\nu}(y)\rangle$ $\propto \left[(G_{A1}^{(1)}(x,y))^2 (G_{A2}^{(1)}(x,y))^2 - (h_{\perp A1}^{(1)}(x,y))^2 (h_{\perp A2}^{(1)}(x,y))^2 \right]$

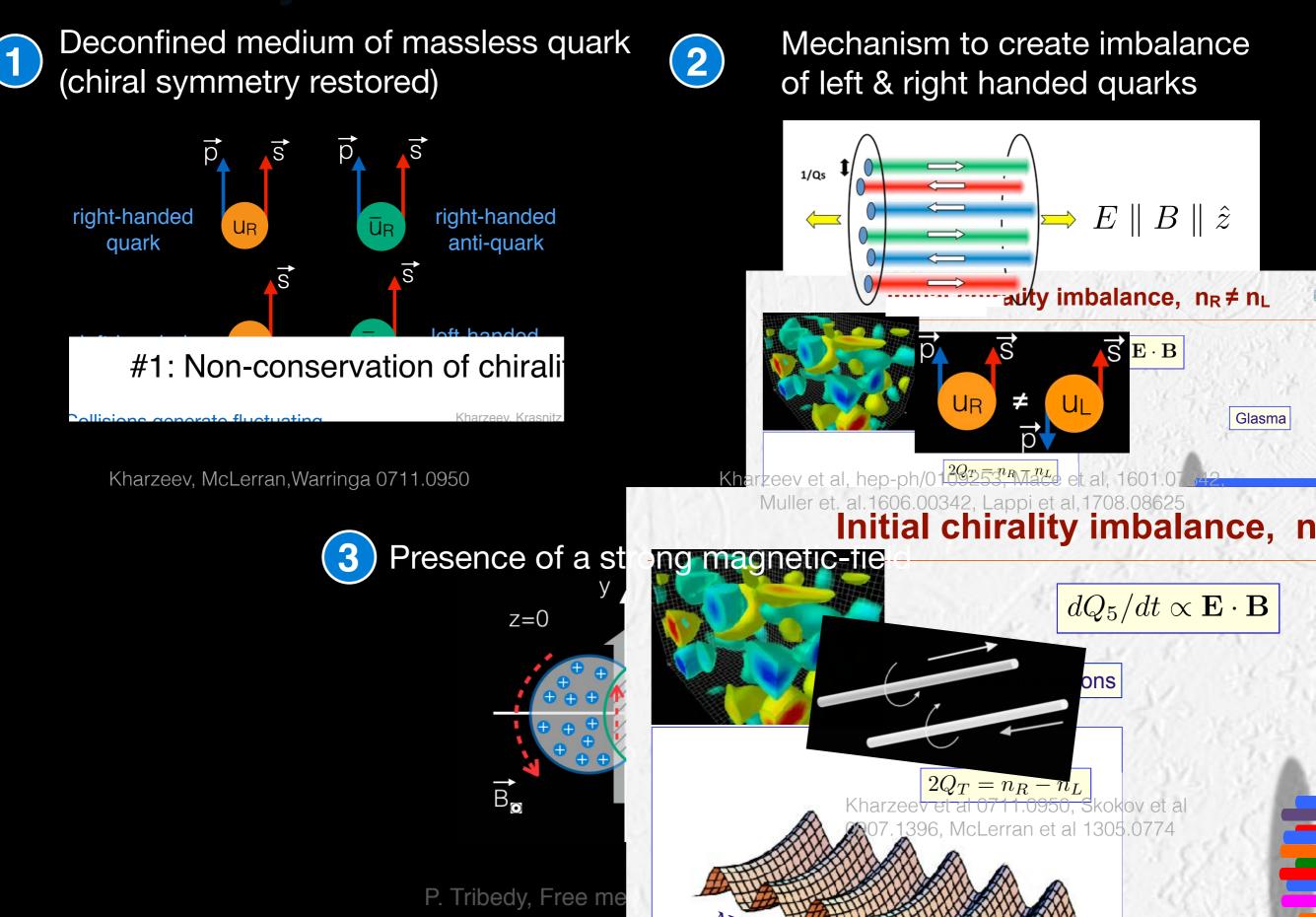
m

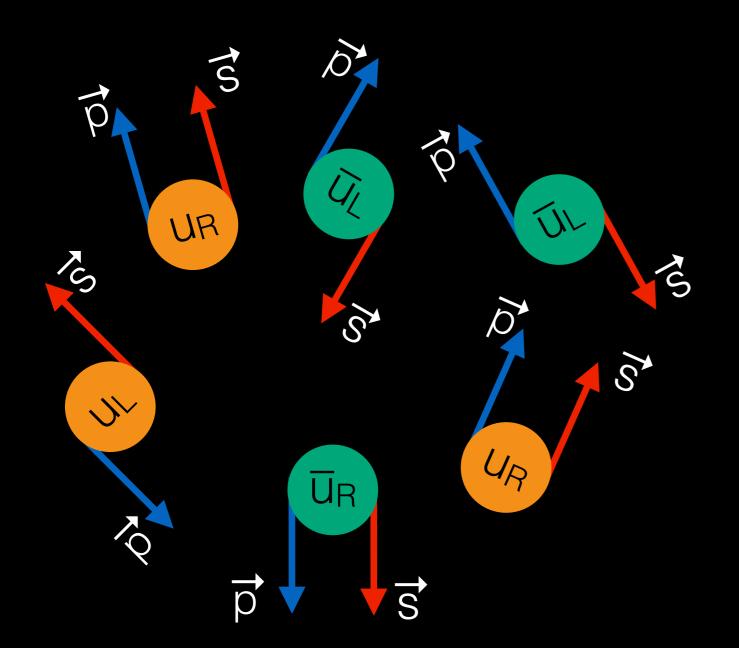
Quantum computer & Chiral Qbits (1903.07133)



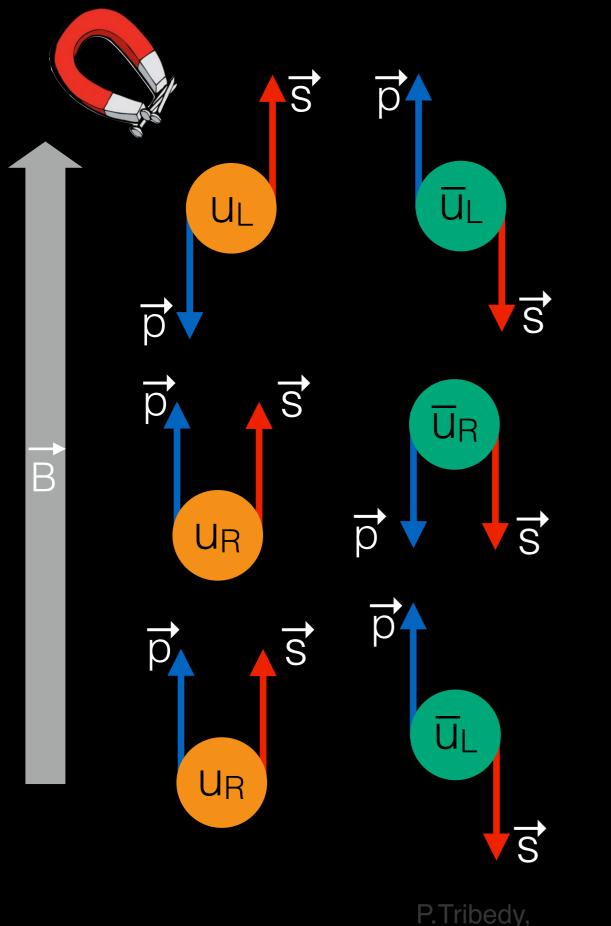


CME in hot QCD: key players in the game



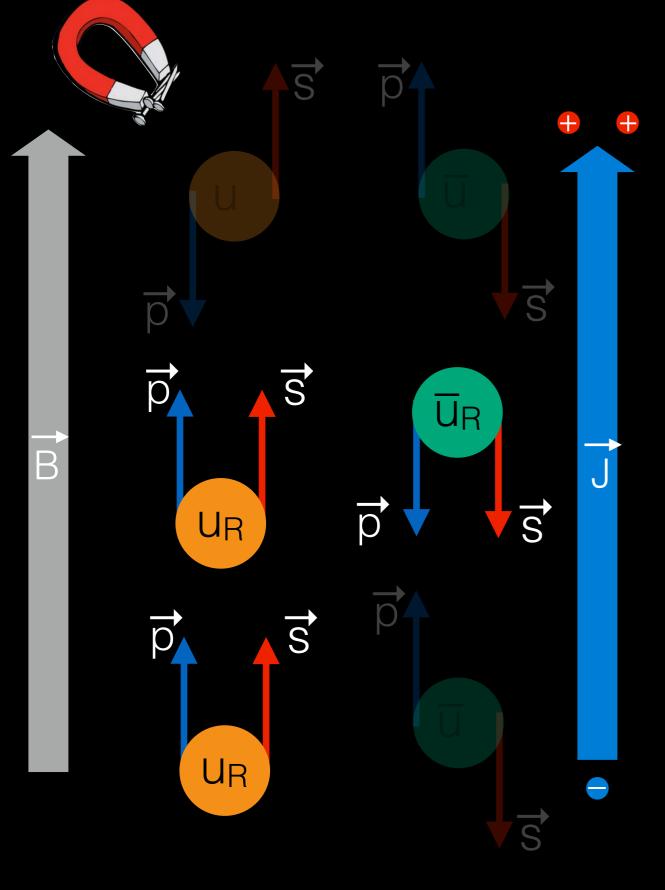


Massless Quarks produced in the system will have random spin orientations



Strong B-field will align the spin of the quarks due to magnetic polarization

Kharzeev, McLerran, Warringa 0711.0950

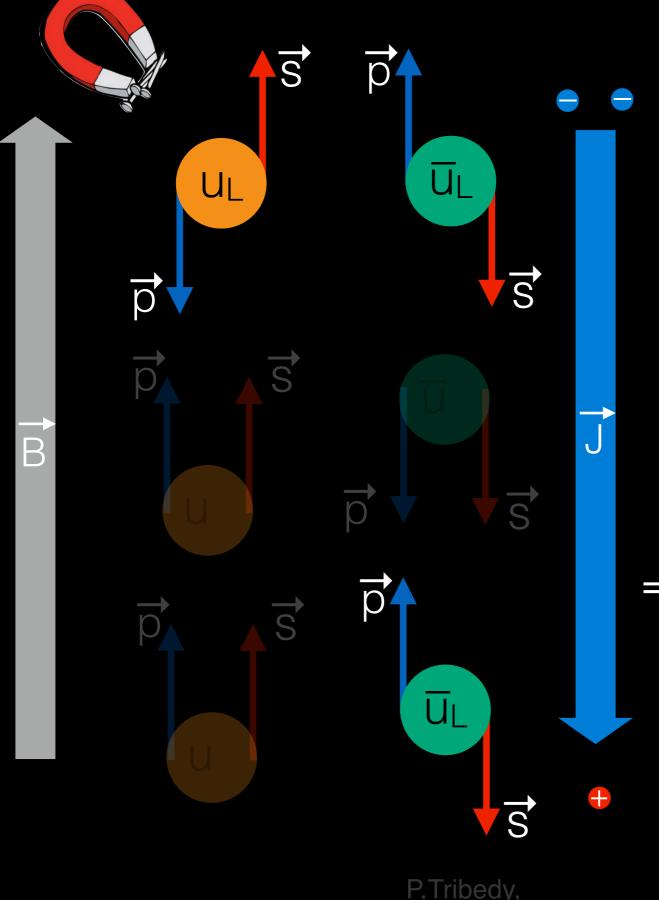


Imbalance of chirality: $\mu_5 \sim (n_R - n_L)$ $n_R > n_L$ $\vec{J} \propto \langle \vec{p} \rangle \propto (Qe) \mu_5 \vec{B}$

Excess right-handed quarks \Rightarrow electric current along B

Kharzeev, McLerran, Warringa 0711.0950

P.Tribedy,



Imbalance of chirality: $\mu_5 \sim (n_R - n_L)$ $n_R < n_L$ $\vec{J} \propto \langle \vec{p} \rangle \propto -(Qe)\mu_5 \vec{B}$

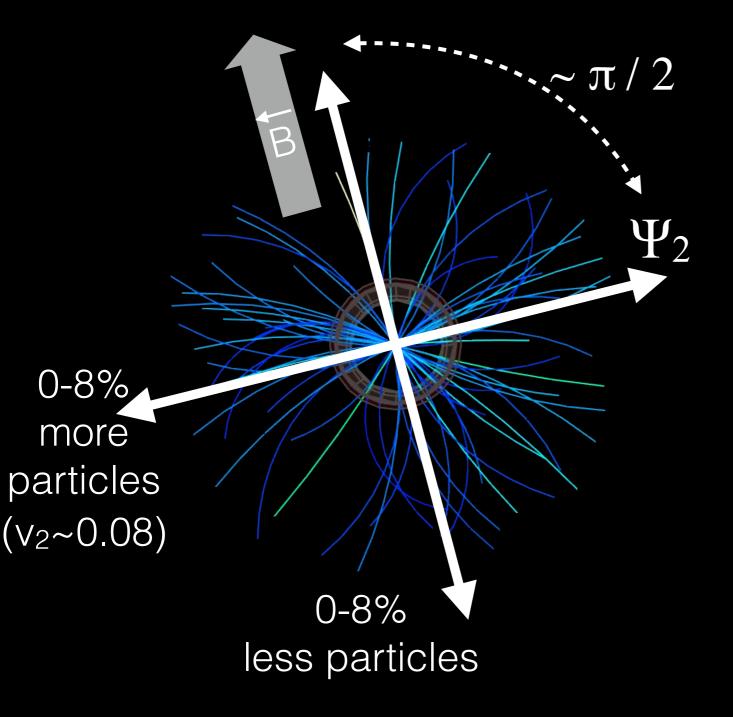
Excess left-handed quarks \Rightarrow electric current opposite to \overrightarrow{B}

Kharzeev, McLerran, Warringa 0711.0950

Experimental Observables for CME search

How to find B-field direction ?

Elliptic anisotropy is measured by correlation between two particles

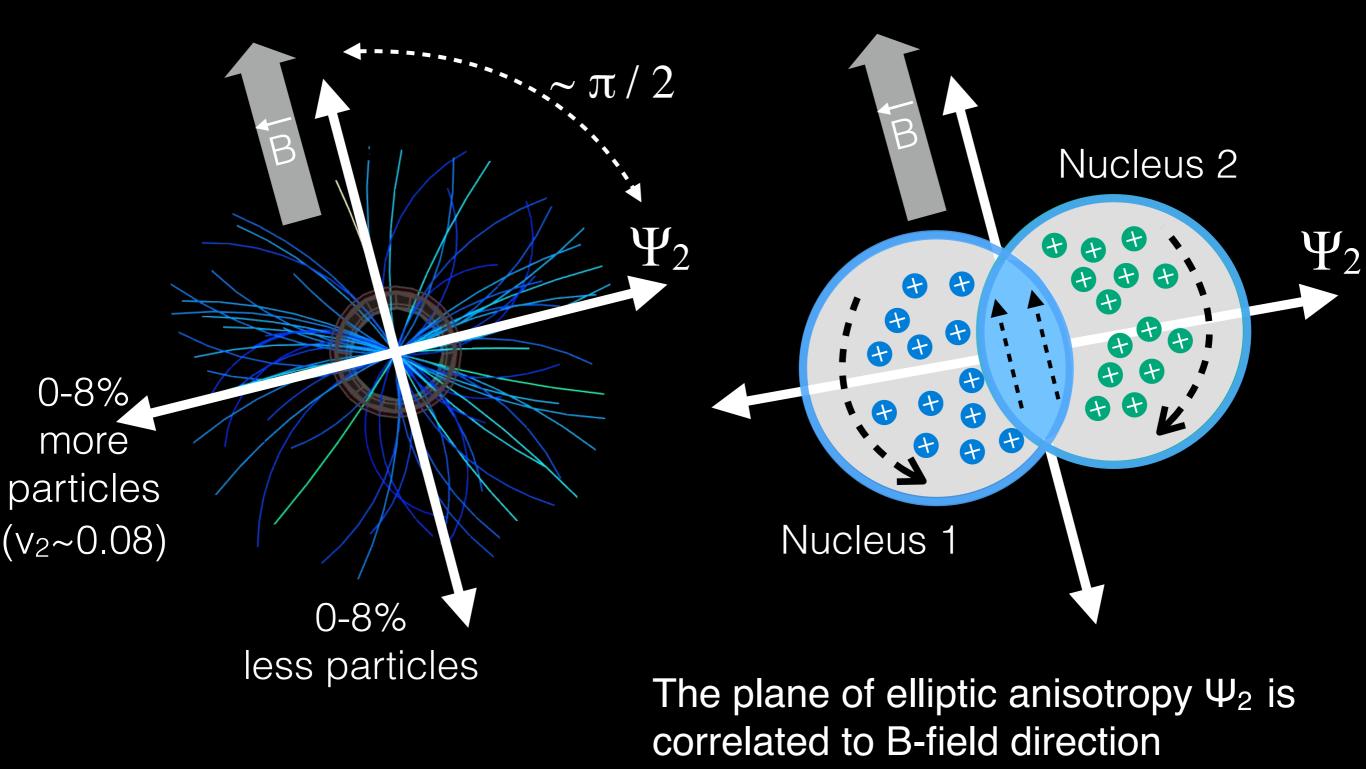


$$v_2{EP} = \langle \cos(2\phi_1 - 2\Psi_2) \rangle$$

$$v_2\{2\}^2 = \langle \cos(2\phi_1 - 2\phi_2) \rangle$$

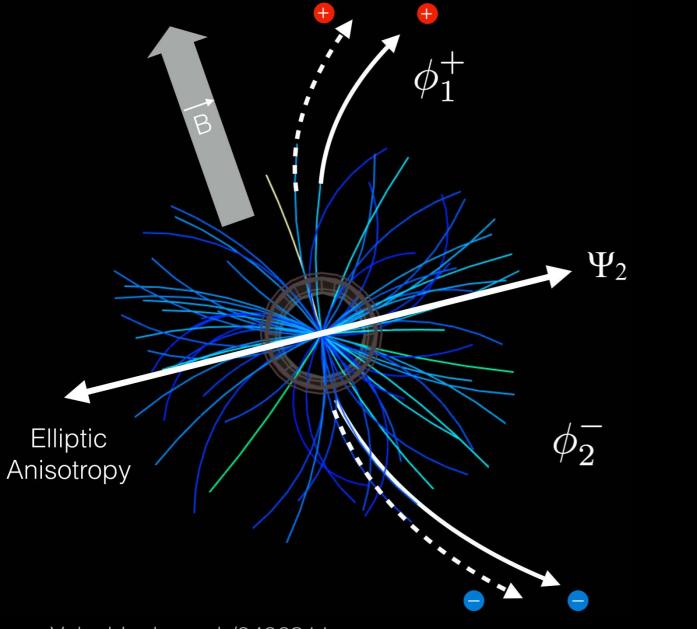
How to find B-field direction ?

Elliptic anisotropy is measured by correlation between two particles



How to measure charge separation due to CME

Measure charge separation across Ψ_2 using the correlator:



$$\gamma^{\alpha,\beta} = \left\langle \cos(\phi_1^{\alpha} + \phi_2^{\beta} - 2\Psi_2) \right\rangle$$

CME case : $\gamma^{SS} \neq \gamma^{OS}$ $\gamma^{+-} = \cos(\pi/2 - \pi/2 + 0) = 1$ $\gamma^{++,--} = \cos(\pi/2 + \pi/2 + 0) = -1$

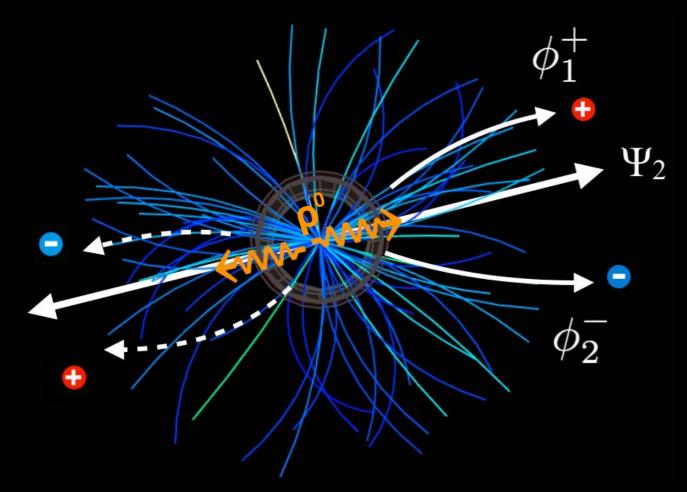
Quantity of interest: $\Rightarrow \Delta \gamma^{CME} = \gamma^{OS} - \gamma^{SS} > 0$

Voloshin, hep-ph/0406311

CME causes difference in opposite-sign & same-sign correlation

How do we detect it : measure charge separation

Measure charge separation across Ψ_2 using the correlator:



$$\gamma^{\alpha,\beta} = \left\langle \cos(\phi_1^{\alpha} + \phi_2^{\beta} - 2\Psi_2) \right\rangle$$

Flowing resonance decay: $\gamma^{ss} \neq \gamma^{os}$

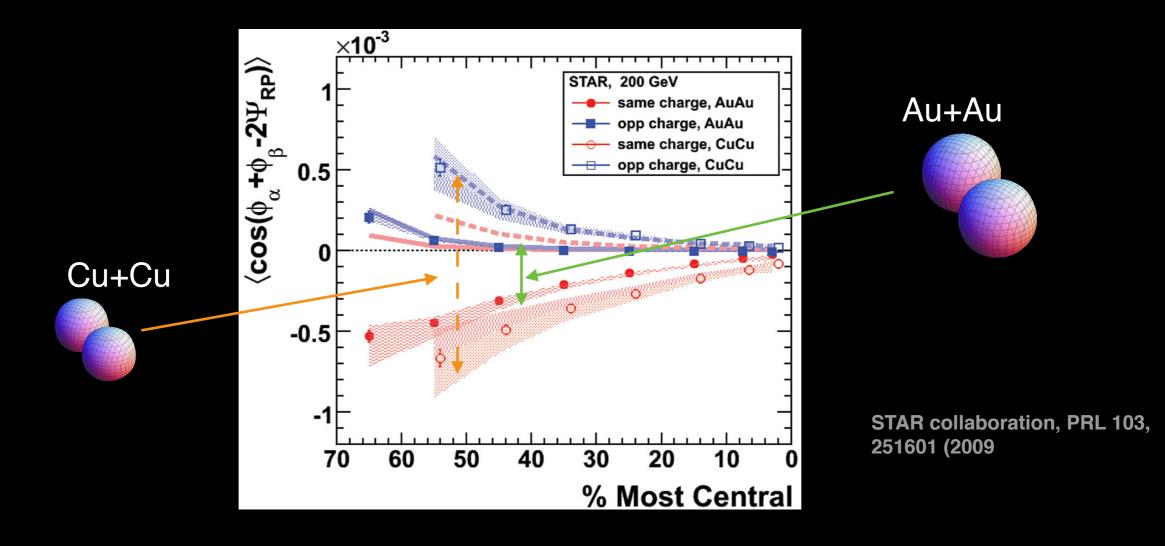
$$\gamma^{+-} = \cos(0+0+0) = 1$$

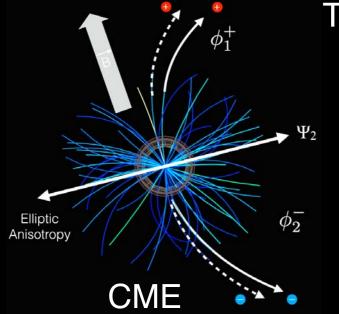
 $\gamma^{++,--} = \cos(0+\pi+0) = -1$

Voloshin, hep-ph/0406311

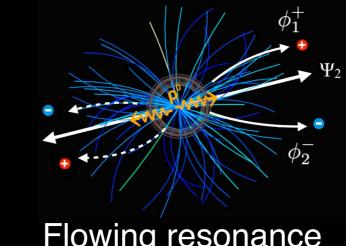
Non-CME effect such as flowing resonance decay can lead to difference $\Rightarrow \Delta \gamma^{reso} = \gamma^{os} - \gamma^{ss} \propto \frac{v_2^{reso}}{N}$

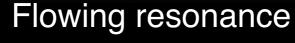
The first measurements at RHIC

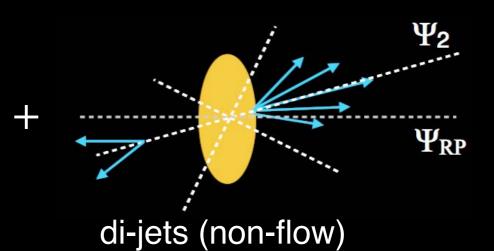




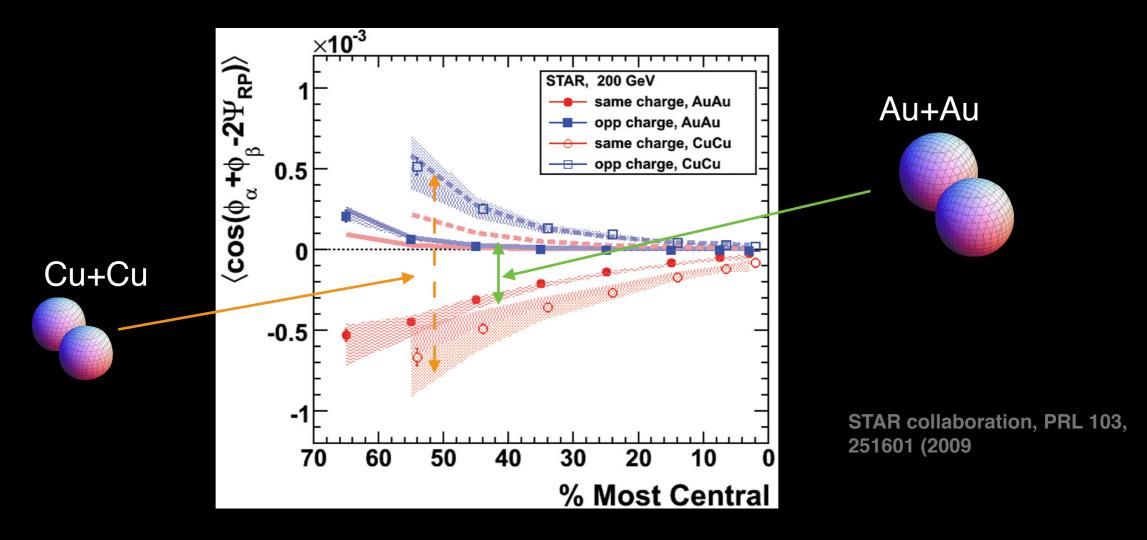
Three possible sources of charge separation







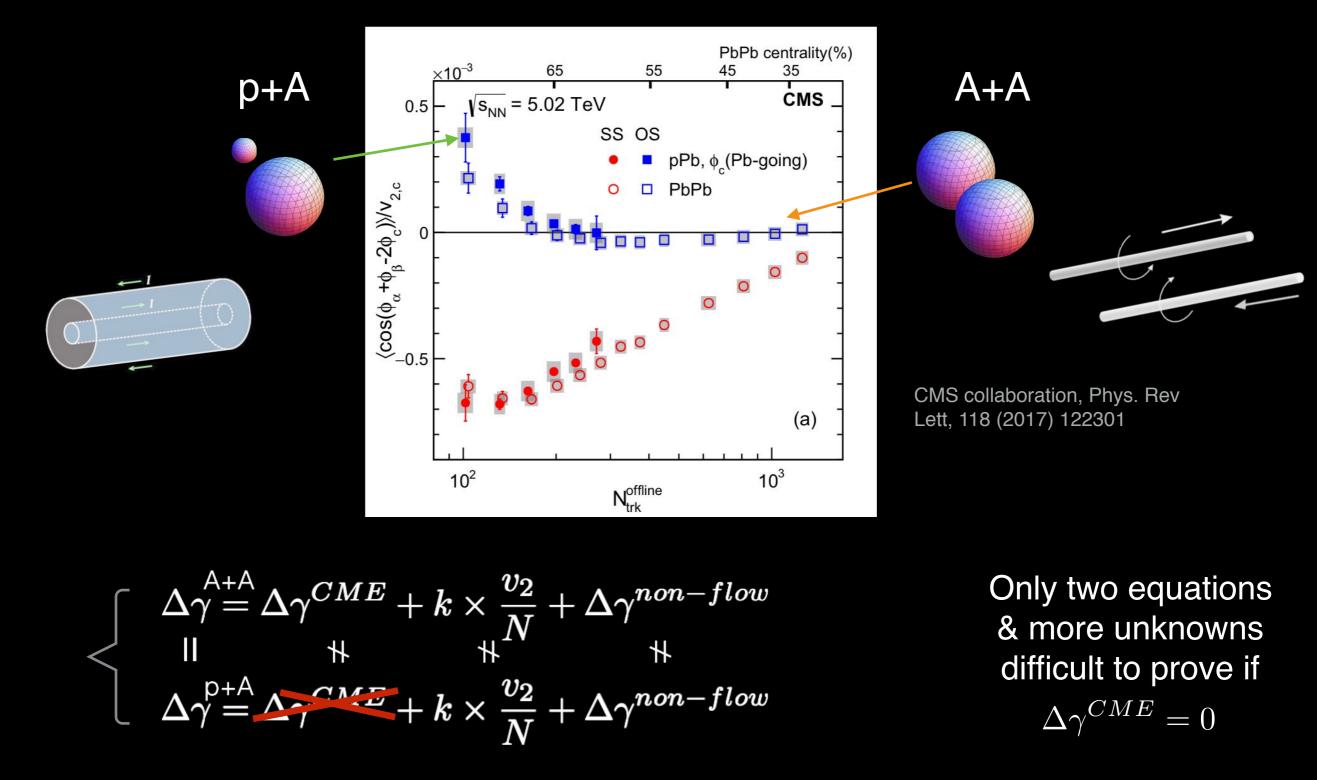
Children The first measurements at RHIC



Significant charge separation observed, consistent with CME+ Background

$$\Delta \gamma = \Delta \gamma^{CME} + k \times \frac{v_2}{N} + \Delta \gamma^{non-flow}$$
Measurement Signal Background-1 Background-2

Small system collisions to test CME




Two systems of very different sizes \rightarrow limited control over background This naturally leads to the idea of using two systems of similar sizes

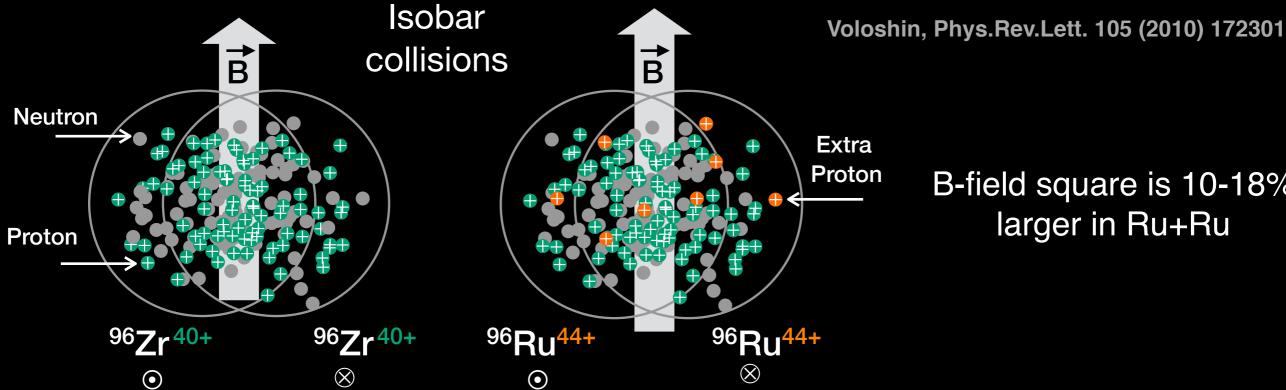
Isobar in the chart of nuclides

Looking for elements which have similar size but different protons so that B-field could be different

© http://www.nuclear.csdb.cn/nuclear/chart9.asp



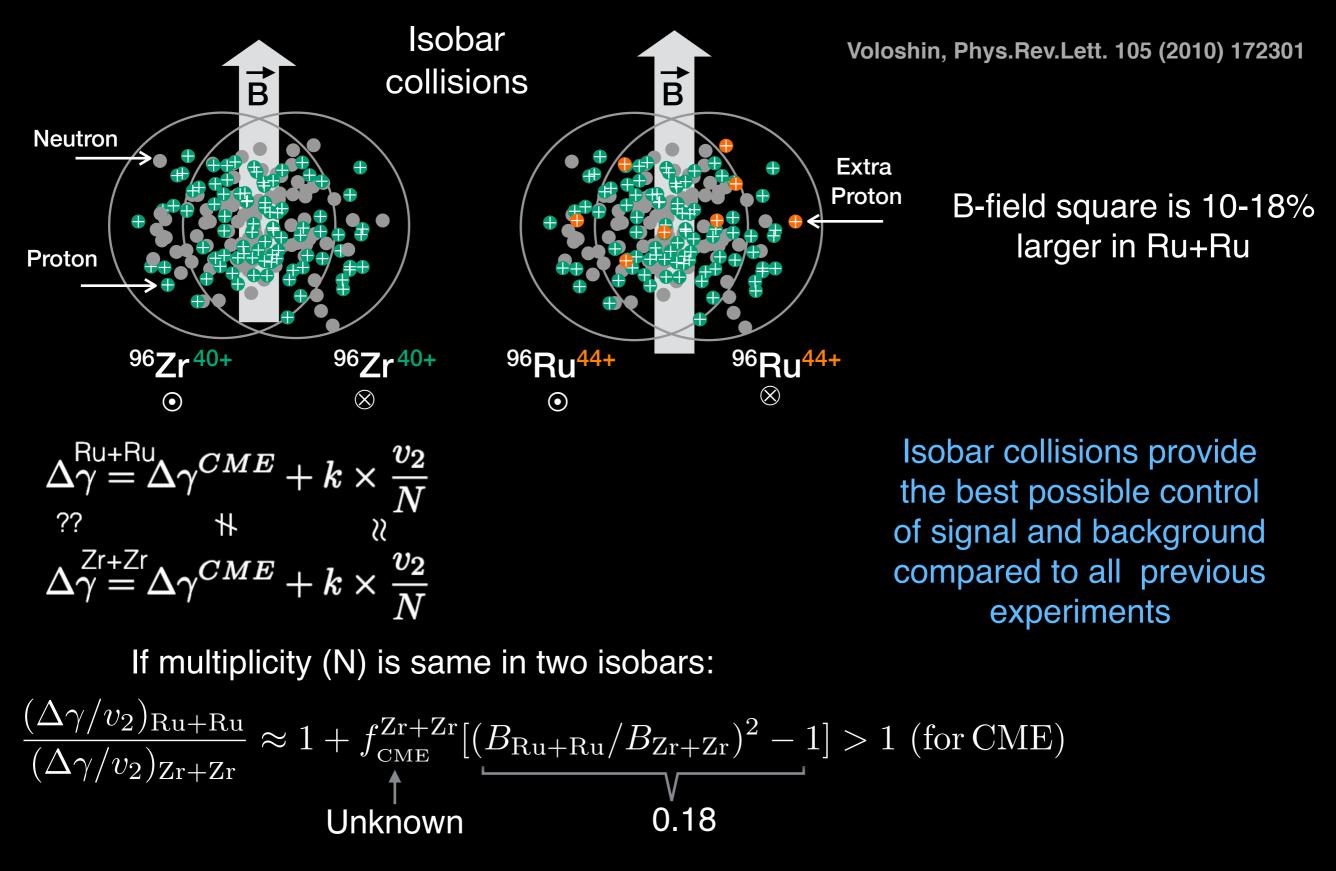
Isobar collisions



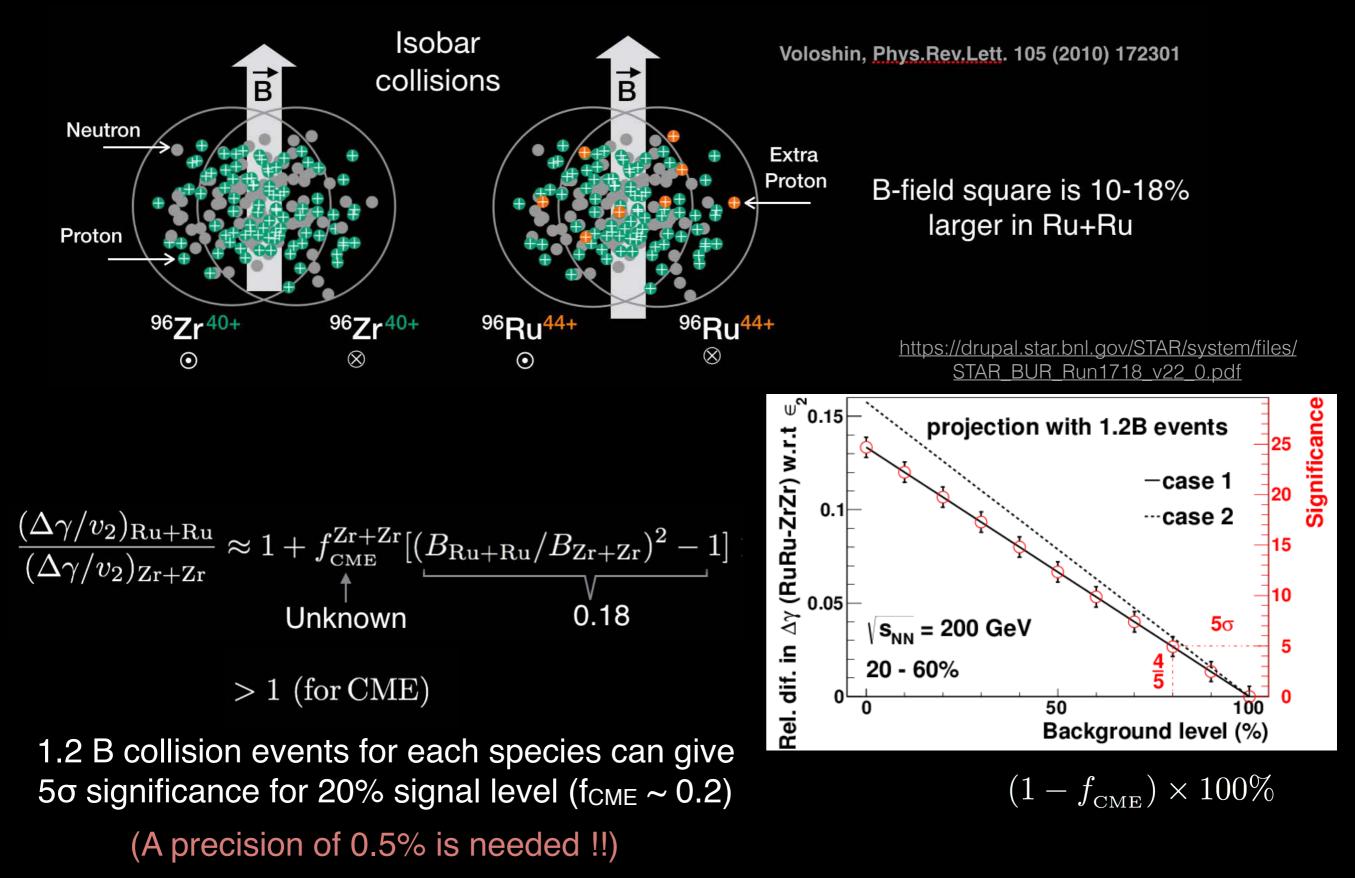
B-field square is 10-18% larger in Ru+Ru

Isobar collisions provide the best possible control of signal and background compared to all previous experiments

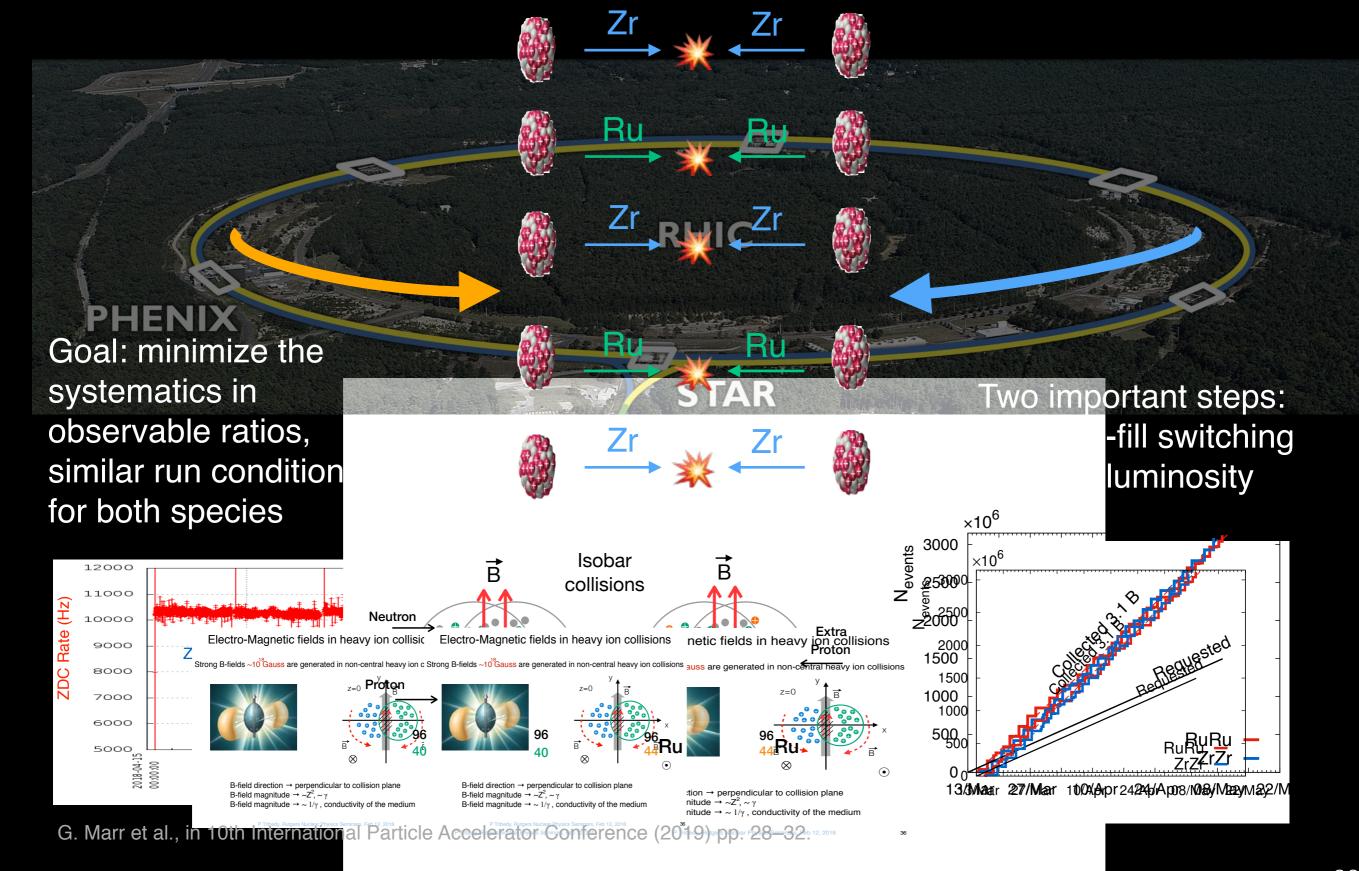
Isobar collisions



Isobar collisions



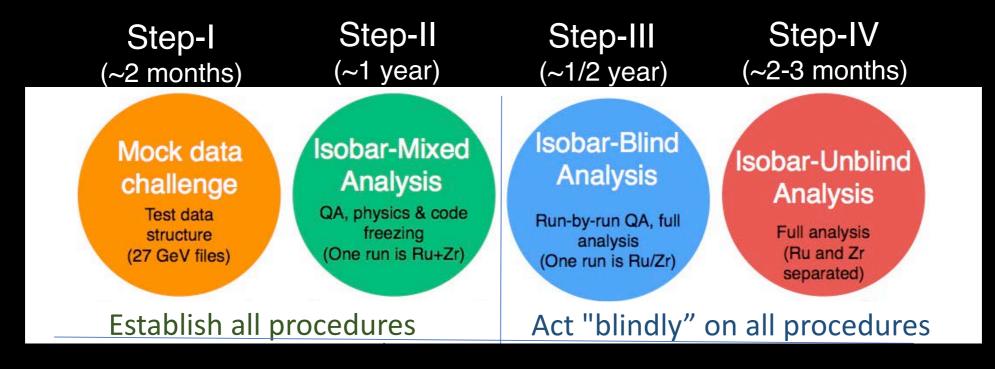
Details Of The Data Taking Of The Isobar Run



Blind analysis of the isobar data



Steps of Isobar blind analysis





NPP PAC recommended a blind analysis of isobar data Blinding committee decides the procedure No access to species-specific information before last step Everything documented (not written → not allowed)

STAR Collaboration Nucl.Sci.Tech. 32 (2021) 5, 48 arXiv:1911.00596 [nucl-ex]

Case for CME & interpretation must be pre-defined

Quality assurance is done by pattern recognition algorithms to remove bias & noise

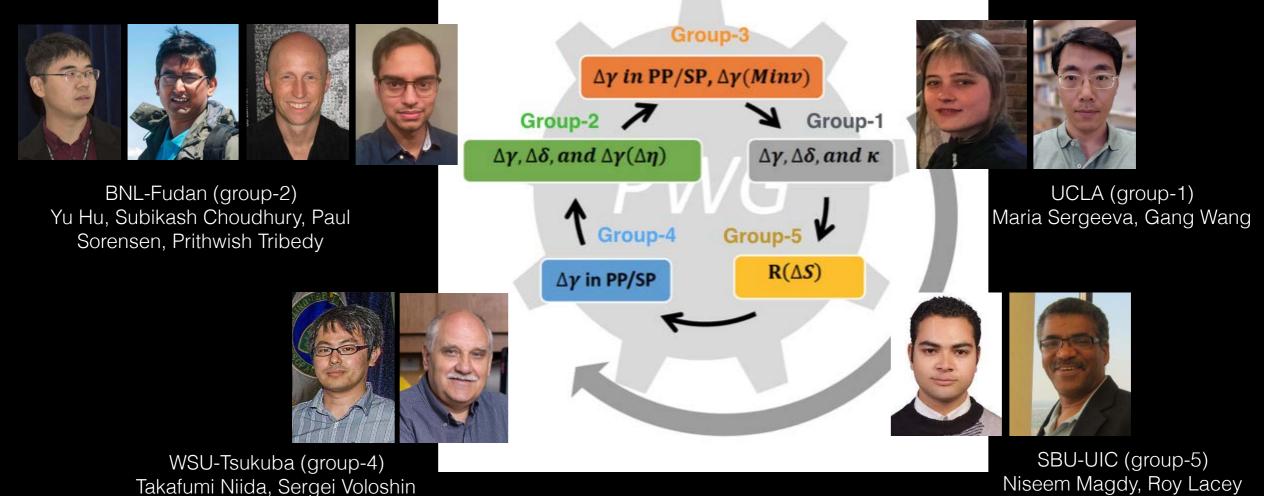




Five independent groups did isobar blind analysis

Purdue-Huzhou (group-3) Yicheng Feng, Haojie Xu, Jie Zhao, Fuqiang Wang



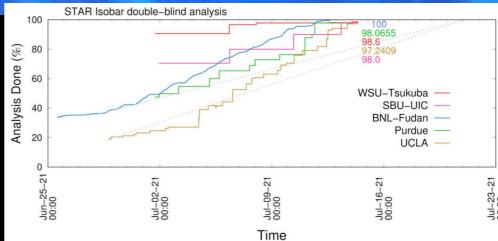


Five independent groups will perform analysis, all codes must be frozen and run by another person, results have to directly sent for publication

How the isobar blind analysis was done

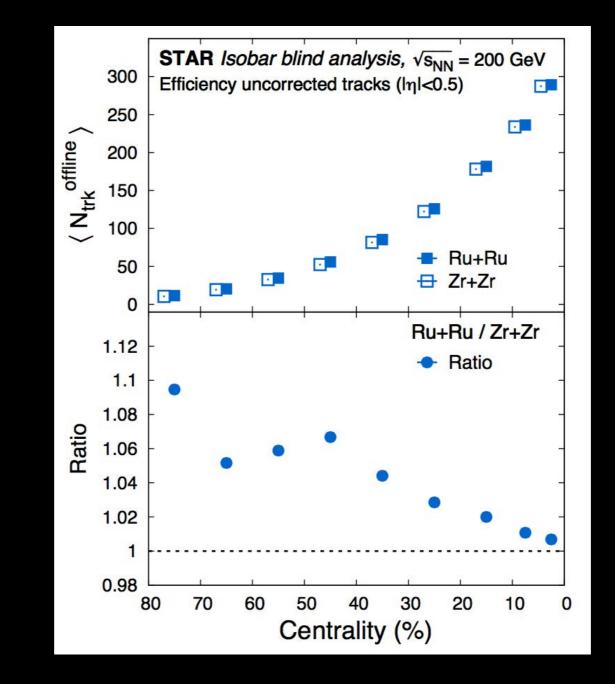


Different people run frozen codes \rightarrow Analyzers open the box \rightarrow Directly publish the result (Took all nodes of RHIC comp. facility for a month)



Results from Isobar blind analysis

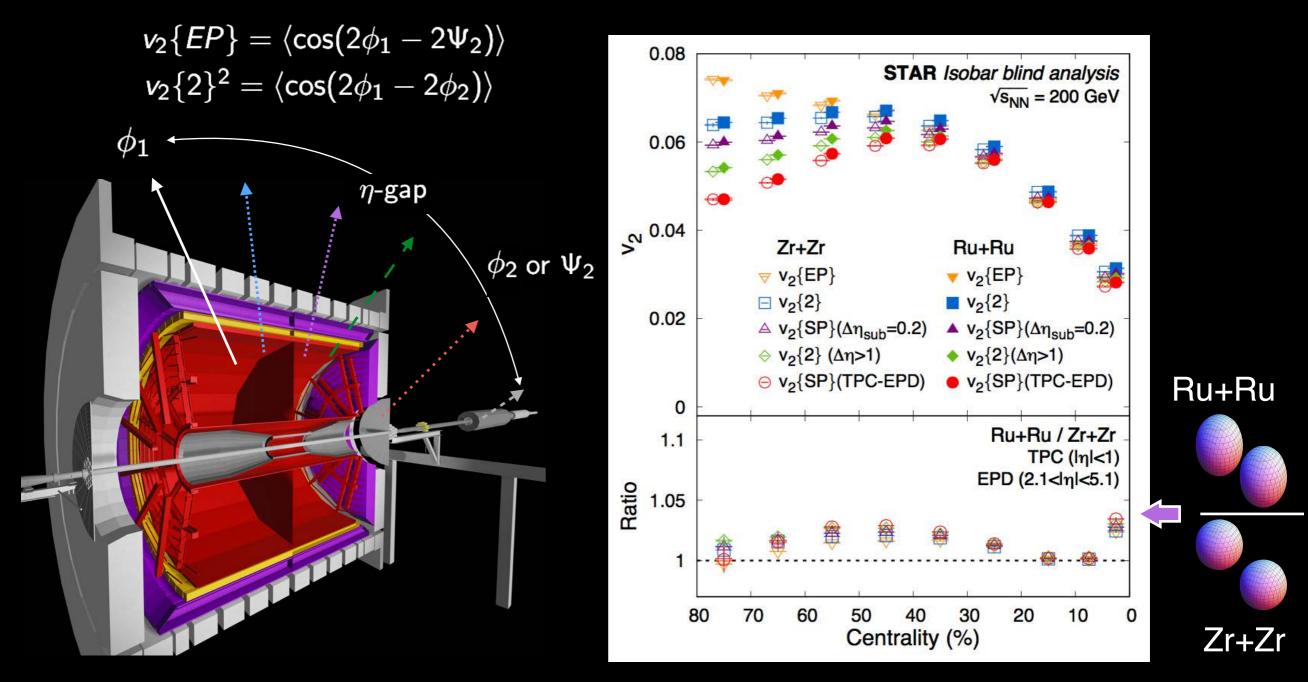
Multiplicity difference between the isobars



Mean efficiency uncorrected multiplicity density is larger in Ru than in Zr in a matching centrality, this can affects signal and background difference between isobars

Quite unexpected result!!

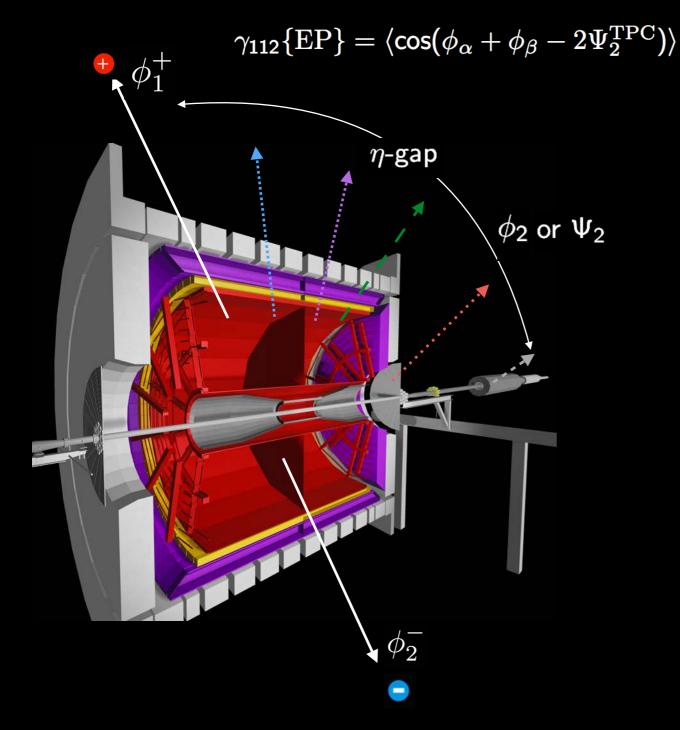
Elliptic flow difference between the isobars



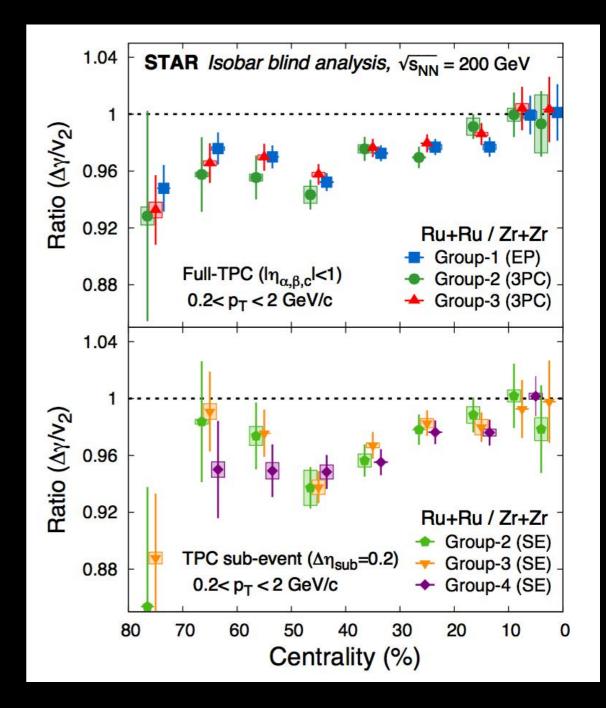
v₂ studied η-gap, ratio deviates from unity indicating difference in the shape, nuclear structure between two isobars (larger quadruple deformation in Ru+Ru)

Results on CME sensitive variables

Charge separation scaled by elliptic flow



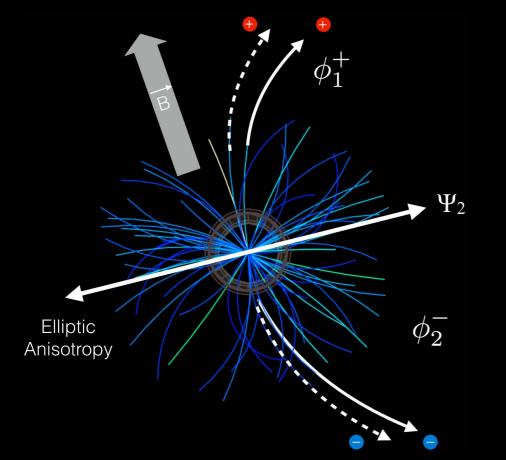
$$\frac{(\Delta \gamma/v_2)_{\rm Ru+Ru}}{(\Delta \gamma/v_2)_{\rm Zr+Zr}} \approx 1 + f_{\rm \scriptscriptstyle CME}^{\rm Zr+Zr} [(B_{\rm \scriptstyle Ru+Ru}/B_{\rm \scriptstyle Zr+Zr})^2 - 1]$$



Pre-defined criteria for CME $\frac{(\Delta \gamma / v_2)_{\text{RuRu}}}{(\Delta \gamma / v_2)_{\text{ZrZr}}} > 1 \quad \text{NOT seen!!}$

Experimental baseline-1: δ-correlator

Charge separation correlated to event plane

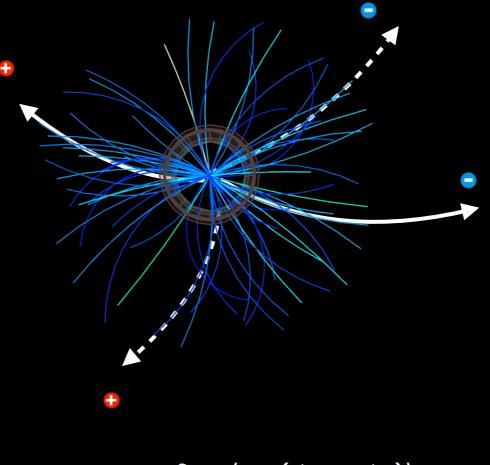


 $\frac{(\Delta \gamma/v_2)_{\rm Ru+Ru}}{(\Delta \gamma/v_2)_{\rm Zr+Zr}} \approx 1 + f_{\rm \tiny CME}^{\rm Zr+Zr} [(B_{\rm Ru+Ru}/B_{\rm Zr+Zr})^2 - 1]$

Old criterion for CME:

 $rac{(\Delta \gamma/v_2)_{
m RuRu}}{(\Delta \gamma/v_2)_{
m ZrZr}} > 1$

Charge separation NOT correlated to event plane



 $egin{aligned} \delta &\equiv \langle \cos(\phi_lpha - \phi_eta)
angle \ \Delta \delta &= \delta(OS) - \delta(SS) \end{aligned}$

New criterion for CME:

$$\frac{(\Delta \gamma/v_2)_{\rm RuRu}}{(\Delta \gamma/v_2)_{\rm ZrZr}} > \frac{(\Delta \delta)_{\rm RuRu}}{(\Delta \delta)_{\rm ZrZr}}$$

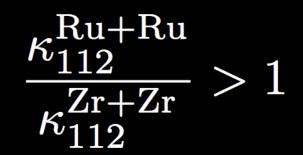
P. Tribedy, Free meson seminar, Oct 7, 2021

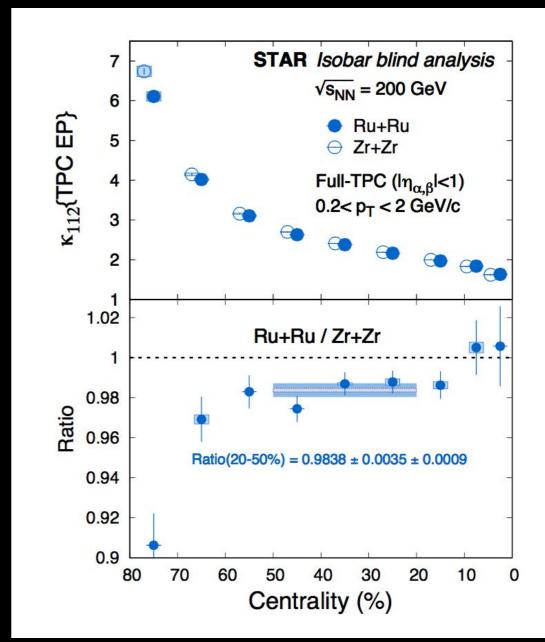
 \leftarrow

Experimental baseline-1: δ-correlator

New criterion for CME: $(\Delta\gamma/v_2)_{
m RuRu}$ $(\Delta \delta)_{
m RuRu}$ $(\Delta \overline{\gamma} / v_2)_{
m Zr} \overline{
m Zr}$ $(\Delta \delta)_{
m ZrZr}$ Slight re-definition: $\Delta\gamma_{112}$ $\kappa_{112} \equiv$ $v_2 \cdot \Delta \delta$

Pre-defined CME criteria:

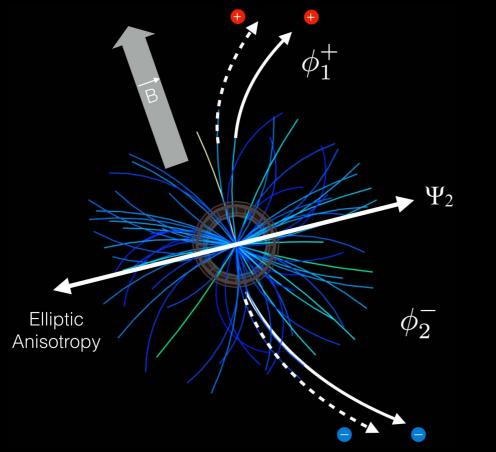




This pre-defined CME signature is NOT seen !!

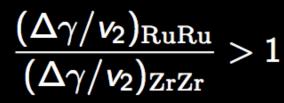
Experimental baseline-2: Third harmonic plane

B-field is corrected to Ψ_2 plane

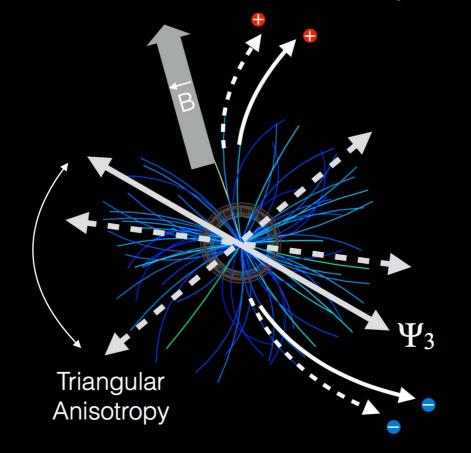


 $\gamma_{112} = \langle \cos(\phi_{\alpha} + \phi_{\beta} - 2\Psi_2) \rangle$ Signal (B-field) + Background (\propto v₂)

Old criterion for CME:



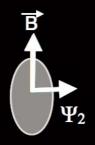
B-field is not-corrected to Ψ_3 plane



 $\gamma_{123} = \langle \cos(\phi_{\alpha} + 2\phi_{\beta} - 3\Psi_3) \rangle$ Background only ($\propto v_3$)

New criterion for CME: $\frac{\left(\Delta\gamma_{112}/v_{2}\right)^{RuRu}}{\left(\Delta\gamma_{112}/v_{2}\right)^{ZrZr}} > \frac{\left(\Delta\gamma_{123}/v_{3}\right)^{RuRu}}{\left(\Delta\gamma_{123}/v_{3}\right)^{ZrZr}}$

Charge separation across Ψ_2 and Ψ_3 planes



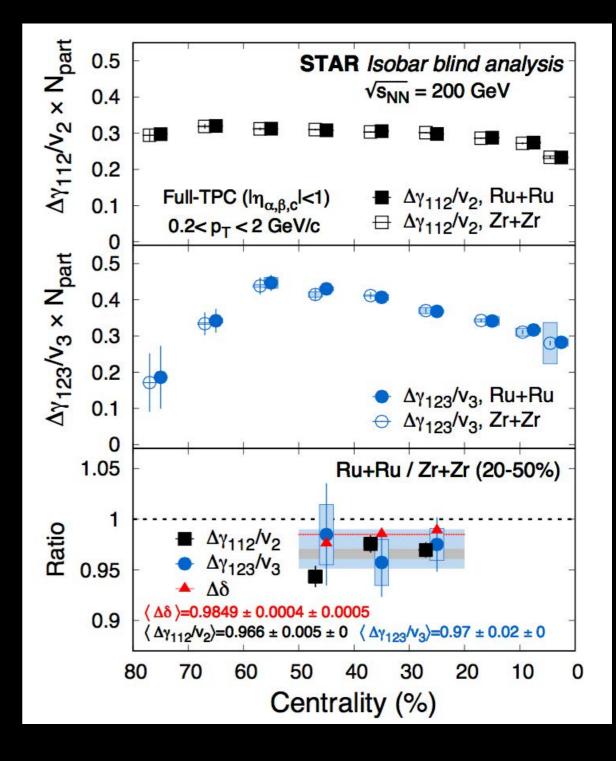
 $\gamma_{112} = \left\langle \cos(\phi_1^{\alpha} + \phi_2^{\beta} + 2\Psi_2) \right\rangle$ signal + background

$$\gamma_{123} = \left\langle \cos(\phi_1^{lpha} + 2\phi_2^{eta} - 3\Psi_3) \right
angle$$

100% background

Pre-defined CME criteria:

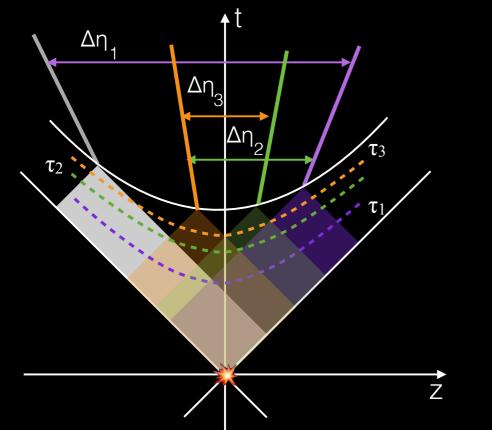
$$\frac{\left(\Delta\gamma_{112}/v_{2}\right)^{RuRu}}{\left(\Delta\gamma_{112}/v_{2}\right)^{ZrZr}} > \frac{\left(\Delta\gamma_{123}/v_{3}\right)^{RuR}}{\left(\Delta\gamma_{123}/v_{3}\right)^{ZrZr}}$$



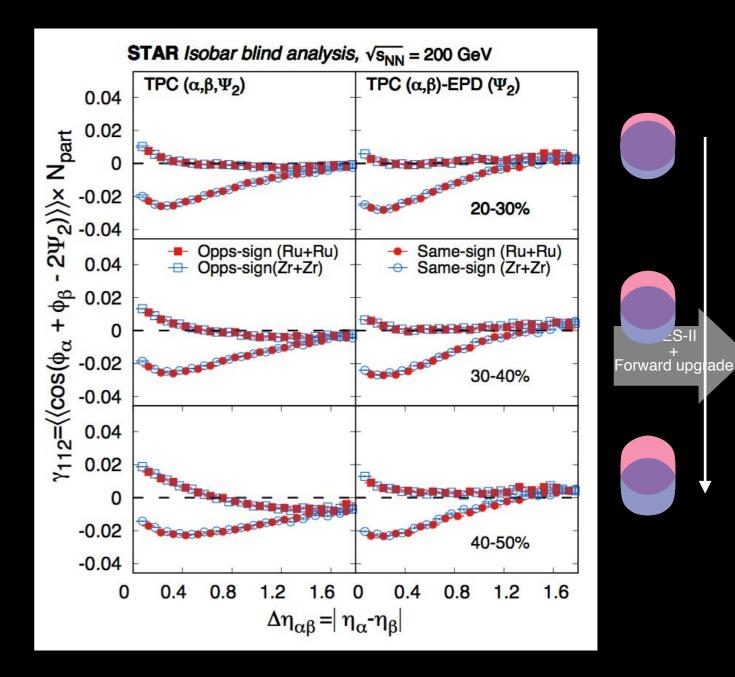
This pre-defined CME signature is NOT seen

Relative pseudorapidity dependence

Causality precludes late-time correlations to spread over large n (wide acceptance \rightarrow strength)



B-field driven charge separation: large $\Delta \eta > 1$ Resonance decay: smaller $\Delta \eta < 1$

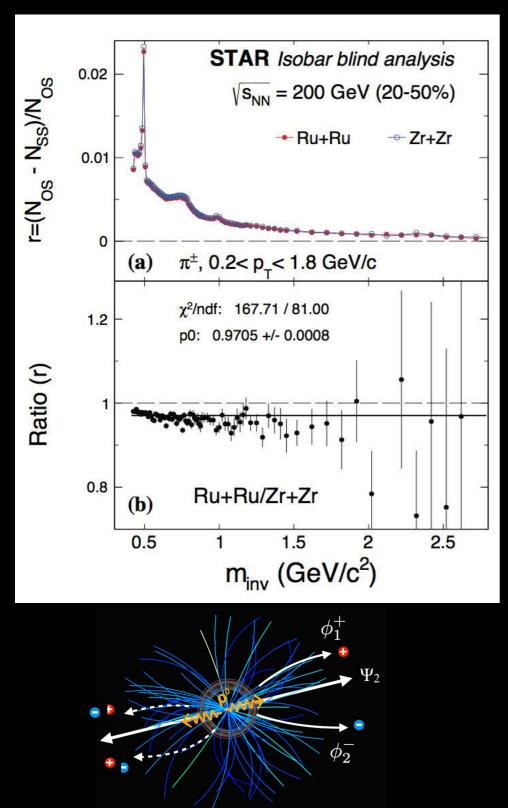


The relative pseudorapidity dependence is similar between the two species

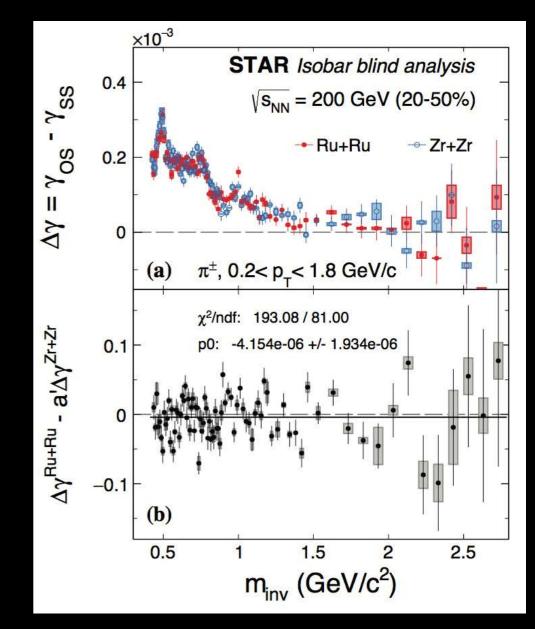
P. Tribedy, Free meson seminar, Oct 7, 2021

S-II

Invariant mass dependence



Resonances are identifiable as peaks in invariant mass distribution



Pre-defined CME criteria:

$$\Delta \gamma^{\mathrm{Ru}+\mathrm{Ru}} - a' \Delta \gamma^{\mathrm{Zr}+\mathrm{Zr}} > 0$$

$$a' = v_{\mathrm{a}}^{\mathrm{Ru}+\mathrm{Ru}} / v_{\mathrm{a}}^{\mathrm{Zr}+\mathrm{Zr}}$$

This pre-defined signature is NOT seen

Post-blinding analysis (limited)

Postblinding

Blind analysis criterion for CME:

 $: \frac{(\Delta \gamma / v_2)_{\mathrm{RuRu}}}{(\Delta \gamma / v_2)_{\mathrm{ZrZr}}} > 1$

$$\Delta_{\gamma}^{\text{Ru+Ru}} \Delta_{\gamma}^{CME} + k \times \frac{v_2}{N} \checkmark$$

$$?? \qquad \$ \qquad \qquad ??$$

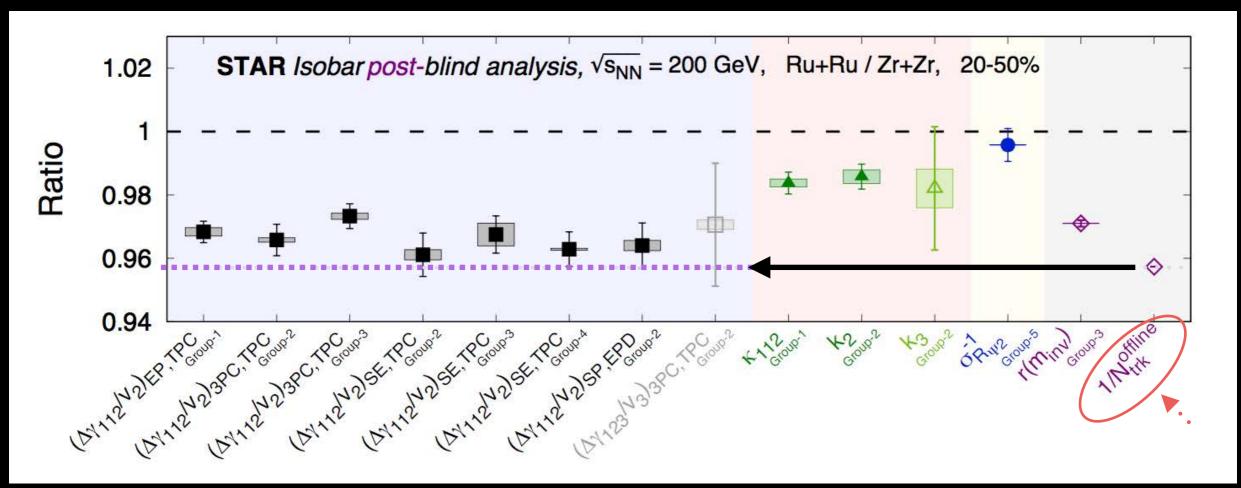
$$\Delta_{\gamma}^{\text{Zr+Zr}} \Delta_{\gamma}^{CME} + k \times \frac{v_2}{N} \checkmark$$

Inverse multiplicity scaling: different for two isobar, was not know before blind analysis

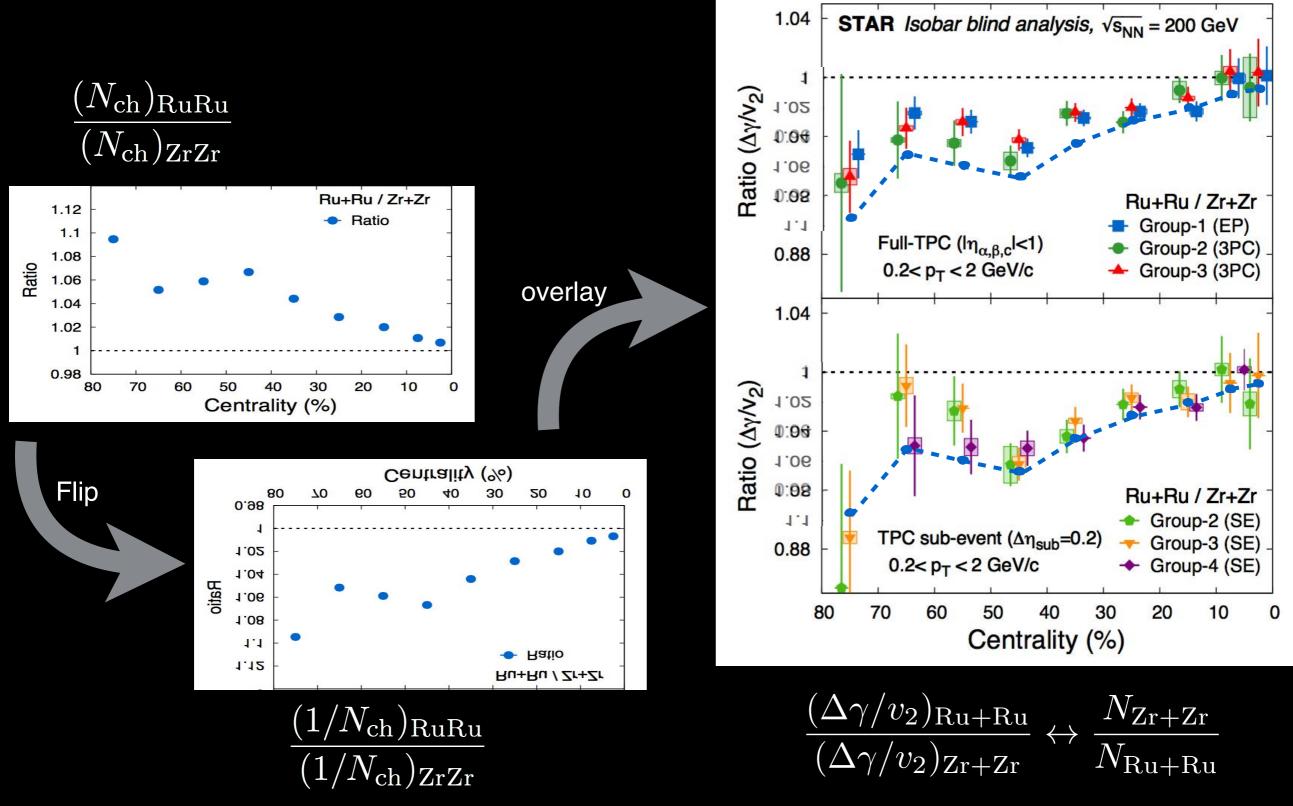
Post-blinding criterion for CME:

$$\frac{(\Delta \gamma/v_2)_{\rm RuRu}}{(\Delta \gamma/v_2)_{\rm ZrZr}} >$$

 $\frac{(1/N_{\rm ch})_{\rm RuRu}}{(1/N_{\rm ch})_{\rm ZrZr}}$



Multiplicity scaling & towards CME limit



Ref: talk by Voloshin

Conclusion

Experimental test of CME in isobar collisions performed using a blind analysis Multiplicity distributions and mean multiplicity are different between isobars v_2 (2.5%) & v_3 (7%) difference between the isobars seen in central events A precision down to 0.4% achieved in the primary CME variable All criteria to observe CME were pre-defined and none observed

CME observables $\Delta \gamma/v_2$ baseline are affected by the multiplicity difference (4% in 20-50%), post-blind analysis compared two possibilities, no clear case for CME

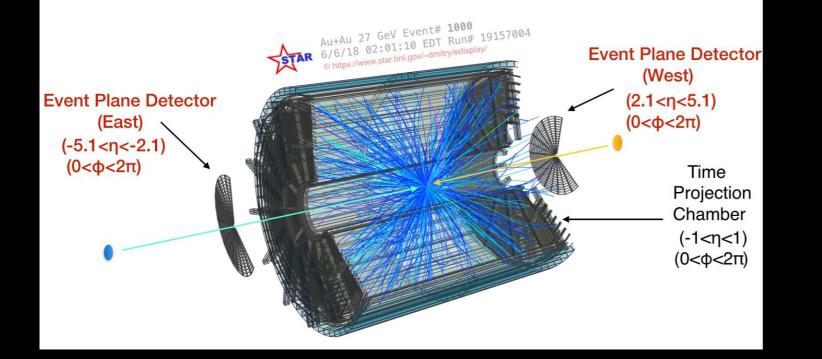
The observed multiplicity difference between the isobars requires future CME analyses to better understand the baselines in order to best utilize the precision demonstrated in this analysis. Better understanding of the non-flow may be another goal.

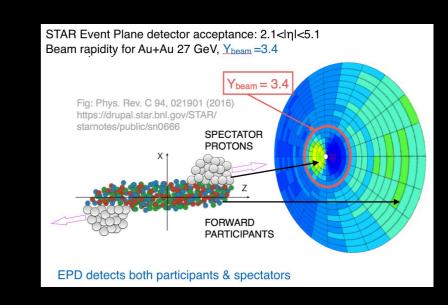
CME search has been narrowed down, future program will look for upper limit (1% level)

Future program

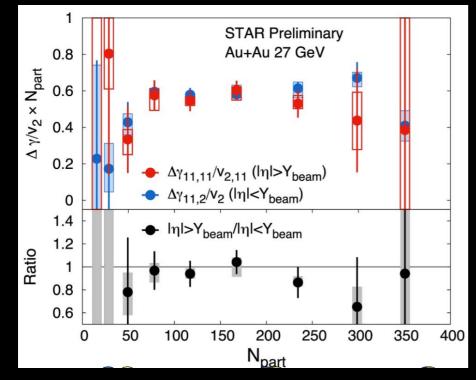
Coming up soon

The new Event plane detector brings exciting opportunity for CME search at BES-II

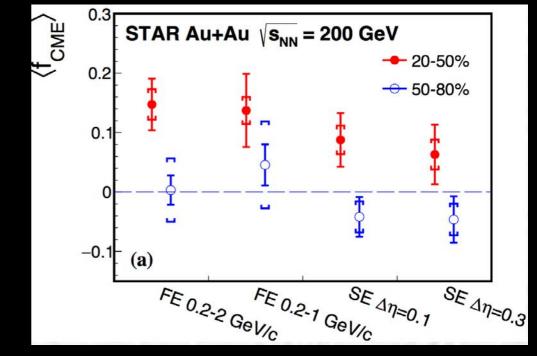




High statistics BES-II Au+Au data



High statistics Run 2023 Au+Au run



Thanks